MATHEMATICAL MODELLING AND ANALYSIS Volume 18 Number 1, February 2013, 103–121 http://dx.doi.org/10.3846/13926292.2013.760011 © Vilnius Gediminas Technical University, 2013

Publisher: Taylor&Francis and VGTU http://www.tandfonline.com/TMMA Print ISSN: 1392-6292

Online ISSN: 1648-3510

A Quadratic B-Spline Galerkin Approach for Solving a Coupled KdV Equation

Selcuk Kutluay and Yusuf Ucar

İnönü University, Faculty of Arts and Sciences 44280 Malatya, Turkey

E-mail: selcuk.kutluay@inonu.edu.tr E-mail(corresp.): yusuf.ucar@inonu.edu.tr

Received April 15, 2012; revised November 12, 2012; published online February 1, 2013

Abstract. In this paper, a quadratic B-spline Galerkin finite element approach is applied to one-dimensional coupled KdV equation in order to obtain its numerical solutions. The performance of the method is examined on three test problems. Computed results are compared with the exact results and also other numerical results given in the literature. A Fourier stability analysis of the approach is also done.

Keywords: coupled KdV equation, finite element method, Galerkin method, quadratic B-spline, Fourier stability analysis.

AMS Subject Classification: 65D07; 65N30; 74S05; 65L60.

1 Introduction

In this paper, we will consider the coupled KdV equation of the form

$$U_t - 6aUU_x - 2bVV_x - aU_{xxx} = 0, \quad c < x < d, \ t > 0,$$

$$V_t + 3UV_x + V_{xxx} = 0, \quad c < x < d, \ t > 0$$
(1.1)

with the boundary conditions

$$\begin{split} &U(c,t)=0, \qquad U(d,t)=0, \qquad V(c,t)=0, \qquad V(d,t)=0, \qquad t>0, \\ &U_x(c,t)=0, \qquad U_x(d,t)=0, \qquad V_x(c,t)=0, \qquad V_x(d,t)=0, \qquad t>0 \quad (1.2) \end{split}$$

and the initial conditions

$$U(x,0) = f(x),$$
 $V(x,0) = g(x),$ $c < x < d,$

where f(x) and g(x) are the prescribed functions, a and b are arbitrary constants [13].

The coupled KdV equation used in this paper describes the interaction of two long waves with different dispersion relations. Thus, this coupled equation is related to most types of long waves having weak dispersion. Some internal acoustic and planetary waves arising in geophysical fluid mechanics can be given as examples [6].

The coupled KdV type equations have been the most important class of nonlinear evolution equations arising in physical sciences and engineering. Therefore, the coupled KdV type equations have been analytically considered by several authors: Hirota and Satsuma [13], and Tam et al. [27] have presented a coupled Korteweg-de Vries equation and obtained soliton solutions of the equation. Tian and Gao [28] have obtained the exact solutions to the Bogoyavlenskii coupled KdV equations via an auto-Backlund transformation with the application of the Painlevė analysis and computer algebra. Fan and Zhang [10] have obtained several kinds of exact solutions for a system of coupled KdV equations using an improved homogeneous balance method. Roy [20] has examined the bi-Hamiltonian structure of two coupled KdV equations proposed by Hirota and Satsuma [13], and Ito [17]. Zhu [30] has given a difference scheme for the periodic initial-boundary problem of the coupled KdV Equation. Cao et al. [7] have obtained more exact solutions for a new coupled MKdV equations by using a direct and efficient trigonometric function transform method based on the idea of the homogeneous balance method and for KdV equations by Miura transformation. Zhou et al. [29] have obtained the periodic wave solutions to a coupled KdV equations with variable coefficients by using F-expansion method which can be thought of as an over-all generalization of Jacobi elliptic function expansion method. Karasu and Kilic [18] have studied the Painleve property of coupled, non-autonomous KdV type of systems and obtained the conditions under which the systems pass the Painleve test for integrability. Qian and Tian [24] have found the single soliton solutions for a coupled KdV equation using the non-local Lie-Backlund transformation theorem to the trivial zero solution. Inan [14] has given some exact solutions of the coupled KdV equation by using the generalized tanh function method. Ma and Zhu [21] have obtained some new exact solutions of the coupled KdV equations via the Jacobian elliptic function expansion approach and Hermite transformation. Assas [5] has applied He's variational iteration method to solve the non-linear coupled-KdV equation based on the use of Lagrange multipliers for identification of optimal value of a parameter in a functional. Abbasbandy [1] has used an analytical technique, namely the homotopy analysis method, to solve a generalized Hirota-Satsuma coupled KdV equation. Al-Khaled et al. [3] have applied both the tanh and the He's variational iteration methods for analytical study for the nonlinear coupled KdV equations. Mokhtari and Mohammadi [22] have decomposed a coupled system of nonlinear partial differential equations into a set of algebraic equations as well as an ordinary differential equation and then solved by using Exp-function method.

The coupled KdV type equations have been also considered numerically by some authors: Fan [9] has obtained numerical solutions of the coupled KdV equation by using a Riccati equation involving a parameter and its solutions to replace the tanh-function in the tanh method. Halim et al. [11] have introduced a numerical method for general coupled KdV systems valid for solving Cauchy problems for arbitrary number of equations with arbitrary constant coefficients.

Halim and Leble [12] have selected a second covariant equation to form Lax pair of a coupled KdV-MKdV system and introduced a numerical method for general KdV-MKdV system. Kaya and Inan [19] have found the explicit and numerical traveling wave solutions for a coupled KdV equation and a coupled MKdV equation by using the decomposition method with the help of symbolic computation. Alvarez-Samaniegoa and Carvajalb [4] have studied the locally well-posed conditions of coupled KdV equations for some systems. Ismail [16] has set up a numerical method for solving the coupled KdV equation based on the collocation method with quintic B-spline finite elements to simulate the solution of coupled KdV equation. Siraj-ul-Islam et al. [15] have formulated a simple classical radial basis functions collocation method for the numerical solution of the coupled KdV equations. Rady et al. [2] have considered the system of coupled KdV equations and established the transformation which turns the coupled KdV equations into the single nonlinear partial differential equation, then they obtained an auto-Backlund transformation and lax pairs using the extended homogeneous balance method. Biswas and Ismail [6] have used solitary wave ansatz to carry out the integration of the coupled KdV equation with power law nonlinearity, and then supplemented their results by numerical simulations. Recently, Rashid and Ismail [25] have obtained error estimates of spectral collocation method for the coupled KdV equations and presented their numerical solutions.

In this paper, we have applied a Galerkin quadratic B-spline finite element method to the one dimensional coupled KdV equation given by (1.1) with a set of initial and boundary conditions to obtain its numerical solutions.

2 The Finite Element Solution

The finite interval [c, d] is divided into N finite elements of equal length h by the knots x_i , (i = 0, ..., N) such that $c = x_o < x_1 < \cdots < x_{N-1} < x_N = d$ and $h = \Delta x = x_i - x_{i-1} = (d-c)/N$. The quadratic B-splines $Q_m(x)$, m = -1, ..., N, which form a basis for functions over the interval [c, d] are defined as [23]

$$Q_m(x) = \frac{1}{h^2} \begin{cases} (x - x_{m-1})^2, & [x_{m-1}, x_m], \\ (x - x_{m-1})^2 - 3(x - x_m)^2, & [x_m, x_{m+1}], \\ (x - x_{m-1})^2 - 3(x - x_m)^2 + 3(x - x_{m+1})^2, & [x_{m+1}, x_{m+2}], \\ 0, & \text{otherwise.} \end{cases}$$

So global approximations $U_N(x,t)$ and $V_N(x,t)$ to the exact solutions U(x,t) and V(x,t) are respectively sought in terms of the quadratic B-splines as

$$U_N(x,t) = \sum_{j=-1}^{N} \delta_j(t)Q_j(x), \quad V_N(x,t) = \sum_{j=-1}^{N} \sigma_j(t)Q_j(x), \quad (2.1)$$

where δ_j and σ_j are time dependent parameters to be determined from the boundary and weighted residual conditions.

In terms of the local coordinate transformation $\xi = x - x_m$, $0 \le \xi \le h$, the splines can be expressed as

$$Q_{m-1} = \frac{1}{h^2} \begin{cases} (h-\xi)^2, \\ h^2 + 2h\xi - 2\xi^2, \quad 0 \le \xi \le h, \\ \xi^2. \end{cases} \tag{2.2}$$

Since all other quadratic B-splines are zero over the element $[x_m, x_{m+1}]$, the approximation (2.1) over this element can be written in terms of the basis functions (2.2) as

$$U_N = \sum_{j=m-1}^{m+1} \delta_j Q_j, \quad V_N = \sum_{j=m-1}^{m+1} \sigma_j Q_j.$$
 (2.3)

Using Eqs. (2.2) and (2.3), the nodal values U_m , V_m , U'_m and V'_m at the knot x_m are obtained in terms of time-dependent element parameters δ_m and σ_m as

$$U(x_m) = U_m = \delta_{m-1} + \delta_m, \quad V(x_m) = V_m = \sigma_{m-1} + \sigma_m,$$

$$U'(x_m) = U'_m = \frac{2}{h}(\delta_m - \delta_{m-1}), \quad V'(x_m) = V'_m = \frac{2}{h}(\sigma_m - \sigma_{m-1}).$$

In the above equations and throughout this paper, the prime denotes differentiation with respect to x.

In the Galerkin method, basis functions given by (2.2) are used as weighting functions W_m . Thus, the weak form of Eq. (1.1) with boundary conditions (1.2) over each finite element $[x_m, x_{m+1}]$ leads to the integral equation

$$\int_{x_m}^{x_{m+1}} (WU_t - 6aWUU_x - 2bWVV_x + aW_xU_{xx}) dx = 0,$$

$$\int_{x}^{x_{m+1}} (WV_t + 3WUV_x - W_xV_{xx}) dx = 0.$$
(2.4)

By inserting Eqs. (2.2) and (2.3) into Eq. (2.4), we have

$$\begin{split} &\sum_{j=m-1}^{m+1} \left(\int_0^h Q_i Q_j \, d\xi \right) \dot{\delta_j^e} - 6a \sum_{k=m-1}^{m+1} \sum_{j=m-1}^{m+1} \left[\left(\int_0^h Q_i Q_k' Q_j \, d\xi \right) \delta_j^e \right] \delta_k^e \\ &- 2b \sum_{k=m-1}^{m+1} \sum_{j=m-1}^{m+1} \left[\left(\int_0^h Q_i Q_k Q_j' \, d\xi \right) \sigma_j^e \right] \sigma_k^e + a \sum_{j=m-1}^{m+1} \left(\int_0^h Q_i' Q_j'' \, d\xi \right) \delta_j^e = 0, \\ &\sum_{j=m-1}^{m+1} \left(\int_0^h Q_i Q_j \, d\xi \right) \dot{\sigma_j^e} + 3 \sum_{k=m-1}^{m+1} \sum_{j=m-1}^{m+1} \left[\left(\int_0^h Q_i Q_k' Q_j \, d\xi \right) \delta_j^e \right] \sigma_k^e \\ &- \sum_{j=m-1}^{m+1} \left(\int_0^h Q_i' Q_j'' \, d\xi \right) \sigma_j^e = 0, \end{split}$$

which can also be written in the matrix form as

$$A^{e}\dot{\delta^{e}} - 6aB^{e}(\delta)\delta^{e} - 2b\widetilde{B}^{e}(\sigma)\sigma^{e} + aC^{e}\delta^{e} = 0,$$

$$A^{e}\dot{\sigma^{e}} + 3B^{e}(\delta)\sigma^{e} - C^{e}\sigma^{e} = 0.$$
(2.5)

In the above equations and throughout the paper, the dot denotes differentiation with respect to t, $\delta^e = (\delta_{m-1}, \delta_m, \delta_{m+1})$ and $\sigma^e = (\sigma_{m-1}, \sigma_m, \sigma_{m+1})$ are the element parameters, and A^e_{ij} , B^e_{ikj} , \widetilde{B}^e_{ikj} and C^e_{ij} are the element matrices given by the following integrals:

$$A_{ij}^{e} = \int_{0}^{h} Q_{i}Q_{j} d\xi, \quad B_{ikj}^{e} = \int_{0}^{h} Q_{i}Q_{k}^{'}Q_{j} d\xi,$$

$$\tilde{B}_{ikj}^{e} = \int_{0}^{h} Q_{i}Q_{k}Q_{j}^{'} d\xi, \quad C_{ij}^{e} = \int_{0}^{h} Q_{i}^{'}Q_{j}^{''} d\xi, \quad (2.6)$$

where i, j, k = m - 1, m, m + 1. The element matrices (2.6) are calculated as

$$\begin{split} A^e_{ij} &= \int\limits_0^h Q_i Q_j \, d\xi = \frac{h}{30} \begin{bmatrix} 6 & 13 & 1 \\ 13 & 54 & 13 \\ 1 & 13 & 6 \end{bmatrix}, \\ B^e_{ikj} &= \int\limits_0^h Q_i Q_k^{'} Q_j \, d\xi = \frac{1}{30} \begin{bmatrix} (-10, -19, -1)\delta^e & (8, 12, 0)\delta^e & (2, 7, 1)\delta^e \\ (-19, -54, -7)\delta^e & (12, 0, -12)\delta^e & (7, 54, 19)\delta^e \\ (-1, -7, -2)\delta^e & (0, -12, -8)\delta^e & (1, 19, 10)\delta^e \end{bmatrix}, \\ \widetilde{B}^e_{ikj} &= \int\limits_0^h Q_i Q_k Q_j^{'} \, d\xi = \frac{1}{30} \begin{bmatrix} (-10, 8, 2)\sigma^e & (-19, 12, 7)\sigma^e & (-1, 0, 1)\sigma^e \\ (-19, 12, 7)\sigma^e & (-54, 0, 54)\sigma^e & (-7, -12, 19)\sigma^e \\ (-1, 0, 1)\sigma^e & (-7, -12, 19)\sigma^e & (-2, -8, 10)\sigma^e \end{bmatrix}, \\ C^e_{ij} &= \int\limits_0^h Q_i^{'} Q_j^{''} \, d\xi = \frac{2}{h^2} \begin{bmatrix} -1 & 2 & -1 \\ 0 & 0 & 0 \\ 1 & -2 & 1 \end{bmatrix}. \end{split}$$

Assembling all contributions coming from all the elements, Eq. (2.5) yields the system of equations

$$A\dot{\delta} - 6aB(\delta)\delta - 2b\widetilde{B}(\sigma)\sigma + aC\delta = 0,$$

$$A\dot{\sigma} + 3B(\delta)\sigma - C\sigma = 0,$$
(2.7)

where $\delta = (\delta_{-1}, \delta_0, \dots, \delta_{N-1}, \delta_N)^T$ and $\sigma = (\sigma_{-1}, \sigma_0, \dots, \sigma_{N-1}, \sigma_N)^T$, and A, B, \widetilde{B} and C are $(N+2) \times (N+2)$ global matrices with a generalized m^{th} row as follows, respectively

$$A: \quad \frac{h}{30}(1,26,66,26,1), \quad C: \quad \frac{2}{h^2}(1,-2,0,2,-1),$$

$$B: \quad \frac{1}{30}\begin{pmatrix} (-1,-7,-2,0,0)\delta,(0,-31,-62,-7,0)\delta,(1,31,0,-31,-1)\delta,\\ (0,7,62,31,0)\delta,(0,0,2,7,1)\delta \end{pmatrix},$$

$$\widetilde{B}: \quad \frac{1}{30}\begin{pmatrix} (-1,0,1,0,0)\sigma,(-7,-31,31,7,0)\sigma,(-2,-62,0,62,2)\sigma,\\ (0,-7,-31,31,7)\sigma,(0,0,-1,0,1)\sigma \end{pmatrix},$$

where $\delta = (\delta_{m-2}, \delta_{m-1}, \delta_m, \delta_{m+1}, \delta_{m+2})^T$ and $\sigma = (\sigma_{m-2}, \sigma_{m-1}, \sigma_m, \sigma_{m+1}, \sigma_{m+2})^T$.

By substituting the Crank–Nicolson approaches

$$\delta = 0.5(\delta^n + \delta^{n+1}), \quad \sigma = 0.5(\sigma^n + \sigma^{n+1})$$

and the forward finite difference approximations

$$\dot{\delta} = (\delta^{n+1} - \delta^n)/\Delta t, \quad \dot{\sigma} = (\sigma^{n+1} - \sigma^n)/\Delta t$$

into Eq. (2.7), we obtain

$$\left[A - \frac{a\Delta t}{2}(6B(\delta) - C)\right] \delta^{n+1} - \left[b\Delta t \widetilde{B}(\sigma)\right] \sigma^{n+1}
= \left[A + \frac{a\Delta t}{2}(6B(\delta) - C)\right] \delta^{n} + \left[b\Delta t \widetilde{B}(\sigma)\right] \sigma^{n},
\left[A + \frac{\Delta t}{2}(3B(\delta) - C)\right] \sigma^{n+1} = \left[A - \frac{\Delta t}{2}(3B(\delta) - C)\right] \sigma^{n}.$$
(2.8)

Using the boundary conditions in (2.8) yields a $2N \times 2N$ system of linear equations. The obtained system is easily solved by a variation of Gauss-elimination algorithm. The following inner iterations are applied two or three times at each time to improve the accuracy of the approximation

$$(\delta^*)^{n+1} = \delta^n + \frac{1}{2} \big(\delta^{n+1} - \delta^n \big), \quad (\sigma^*)^{n+1} = \sigma^n + \frac{1}{2} \big(\sigma^{n+1} - \sigma^n \big).$$

Using the relations

$$U_N(x,0) = \sum_{j=-1}^{N} \delta_j^0 Q_j, \qquad V_N(x,0) = \sum_{j=-1}^{N} \sigma_j^0 Q_j$$

together with extra conditions, which can be obtained from $U'(x_0,0) = U'_N(x_0,0)$ and $V'(x_0,0) = V'_N(x_0,0)$, since the first derivative of the approximate initial conditions shall agree with those of the exact initial conditions, initial vector δ_i^0 can be obtained from the following system of linear equations:

which can be solved using an appropriate algorithm. A similar system of equation with the same matrix is solved for σ_i^0 .

Hence, the approximate solution functions for U(x,t) and V(x,t) can be obtained from δ^n and σ^n using Eq. (2.8).

2.1Stability analysis

For stability analysis, it is convenient to use the Fourier stability analysis. Since system (2.8) consists of two equations with two variables, we use the following Fourier modes [26]:

$$\delta_m^n = Pq^n e^{im\varphi}, \quad \sigma_m^n = Wq^n e^{im\varphi}, \tag{2.9}$$

where $i = \sqrt{-1}$, q is a complex number, φ is a real number and P, W are harmonic amplitudes. For the stability, the condition |q| < 1 must be satisfied.

To linearize the coupled KdV equation, we assume that the quantity U and V in the nonlinear terms UU_x and VV_x are local constants, namely U and V, respectively. So, the generalized m^{th} row of the global matrices B and \widetilde{B} are $\frac{\widehat{U}}{3}(-1, -10, 0, 10, 1)$ and $\frac{\widehat{V}}{3}(-1, -10, 0, 10, 1)$, respectively. The generalized m^{th} rows of Eq. (2.8) are

$$\alpha_{1}\delta_{m-2}^{n+1} + \alpha_{2}\delta_{m-1}^{n+1} + \alpha_{3}\delta_{m}^{n+1} + \alpha_{4}\delta_{m+1}^{n+1} + \alpha_{5}\delta_{m+2}^{n+1} + \gamma_{4}\sigma_{m-2}^{n+1} + 10\gamma_{4}\sigma_{m-1}^{n+1} - 10\gamma_{4}\sigma_{m+1}^{n+1} - \gamma_{4}\sigma_{m+2}^{n+1} = \alpha_{5}\delta_{m-2}^{n} + \alpha_{4}\delta_{m-1}^{n} + \alpha_{3}\delta_{m}^{n} + \alpha_{2}\delta_{m+1}^{n} + \alpha_{1}\delta_{m+2}^{n} - \gamma_{4}\sigma_{m-2}^{n} - 10\gamma_{4}\sigma_{m-1}^{n} + 10\gamma_{4}\sigma_{m+1}^{n} + \gamma_{4}\sigma_{m+2}^{n}$$

$$(2.10)$$

and

$$\beta_{1}\sigma_{m-2}^{n+1} + \beta_{2}\sigma_{m-1}^{n+1} + \beta_{3}\sigma_{m}^{n+1} + \beta_{4}\sigma_{m+1}^{n+1} + \beta_{5}\sigma_{m+2}^{n+1} = \beta_{5}\sigma_{m-2}^{n} + \beta_{4}\sigma_{m-1}^{n} + \beta_{3}\sigma_{m}^{n} + \beta_{2}\sigma_{m+1}^{n} + \beta_{1}\sigma_{m+2}^{n},$$
(2.11)

where

$$\begin{split} \gamma_1 &= \frac{h}{30}, \quad \gamma_2 = \frac{\widehat{U}\Delta t}{6}, \quad \gamma_3 = \frac{\Delta t}{h^2}, \quad \gamma_4 = \frac{b\widehat{V}\Delta t}{3}, \\ \alpha_1 &= \gamma_1 + 6\gamma_2 a + \gamma_3 a, \quad \alpha_2 = 26\gamma_1 + 60\gamma_2 a - 2\gamma_3 a, \quad \alpha_3 = 66\gamma_1, \\ \alpha_4 &= 26\gamma_1 - 60\gamma_2 a + 2\gamma_3 a, \quad \alpha_5 = \gamma_1 - 6\gamma_2 a - \gamma_3 a, \\ \beta_1 &= \gamma_1 - 3\gamma_2 - \gamma_3, \quad \beta_2 = 26\gamma_1 - 30\gamma_2 + 2\gamma_3, \quad \beta_3 = 66\gamma_1, \\ \beta_4 &= 26\gamma_1 + 30\gamma_2 - 2\gamma_3, \quad \beta_5 = \gamma_1 + 3\gamma_2 + \gamma_3. \end{split}$$

Substituting the Fourier modes given by Eq. (2.9) into (2.10) and (2.11) leads to the following homogeneous algebraic equation system:

$$(\rho_1 + c_1)q - (\rho_1 - c_1)P + [(\rho_4 q + \rho_4)]W = 0,$$

$$(\rho_1 + c_2)q - (\rho_1 - c_2)W = 0,$$
(2.12)

where

$$\rho_{1} = (66 + 2\cos(2\varphi) + 52\cos(\varphi))\gamma_{1}, \quad \rho_{2} = (-12\sin(2\varphi) - 120\sin(\varphi))a\gamma_{2},$$

$$\rho_{3} = (-2\sin(2\varphi) + 4\sin(\varphi))a\gamma_{3}, \quad \rho_{4} = (-2\sin(2\varphi) - 20\sin(\varphi))\gamma_{4},$$

$$\rho_{5} = (6\sin(2\varphi) + 60\sin(\varphi))\gamma_{2}, \quad \rho_{6} = (2\sin(2\varphi) - 4\sin(\varphi))\gamma_{3},$$

$$c_{1} = \rho_{2} + \rho_{3}, \quad c_{2} = \rho_{5} + \rho_{6}.$$

For the system (2.12) to have a solution other than zero, the determinant of the coefficient matrix of the system must be zero. Therefore, we get

$$\left(\rho_1^2 + i\rho_1c_1 + i\rho_1c_2 - c_1c_2\right)q^2 - \left(2\rho_1^2 + 2c_1c_2\right)q + \rho_1^2 - i\rho_1c_1 - i\rho_1c_2 - c_1c_2 = 0,$$

where

$$q_1 = \frac{\rho_1 - ic_1}{\rho_1 + ic_1}, \quad q_2 = \frac{\rho_1 - ic_2}{\rho_1 + ic_2}.$$

Clearly, the conditions $|q_1| \leq 1$ and $|q_2| \leq 1$ are satisfied. Therefore, the linearized approximations given by Eqs. (2.10) and (2.11) are unconditionally stable.

3 Numerical Examples and Results

The importance to construct discrete schemes for which the discrete versions of conservation laws are satisfied is well known for many mathematical models. We note nonlinear Schrödinger problems, where discrete conservation laws are playing a very important role in the analysis of stability and accuracy of numerical approximations, see [8]. All numerical calculations were executed on a Pentium if PC in the Fortran code using double precision arithmetic. We use the L_2 and L_{∞} error norms defined by

$$L_2 = \|U - U_N\|_2 = \sqrt{h \sum_{j=0}^{N} |U_j - (U_N)_j|^2},$$

$$L_{\infty} = \|U - U_N\|_{\infty} = \max_{0 \le j \le N} |U_j - (U_N)_j|$$

and evaluate only two constants of motion to validate the conservation properties [16]

$$I_1 = \int_{-\infty}^{\infty} U \, dx, \quad I_2 = \int_{-\infty}^{\infty} \left(U^2 + \frac{2}{3} b V^2 \right) dx.$$

To implement the performance of the method, the following three test problems have been considered: The motion of a single soliton, the interaction of two solitons and birth of solitons.

3.1 The motion of a single soliton

We first consider Eq. (1.1) with the homogeneous boundary conditions (1.2) and the initial conditions

$$U(x,0) = 2\lambda^2 \operatorname{sech}^2(\xi), \quad V(x,0) = \frac{1}{2\sqrt{\omega}} \operatorname{sech}(\xi).$$

The exact solution of this problem is [13]

$$U(x,t) = 2\lambda^2 \operatorname{sech}^2(\xi), \quad V(x,t) = \frac{1}{2\sqrt{\omega}} \operatorname{sech}(\xi),$$

				U_N	(x,t)	V_N	(x,t)
h	t	I_1	I_2	$L_2 \times 10^3$	$L_{\infty} \times 10^3$	$L_2 \times 10^3$	$L_{\infty} \times 10^3$
0.2	0.0 5.0 10.0 15.0 20.0	2.000000 1.999999 2.000002 1.999996 2.000012	$\begin{array}{c} -0.333333\\ -0.333333\\ -0.333333\\ -0.333332\\ -0.333331\end{array}$	0.000000 0.021111 0.043768 0.065471 0.056729	0.000000 0.013470 0.025648 0.037995 0.029653	0.000000 0.009392 0.019462 0.026306 0.029793	0.000000 0.004447 0.010740 0.014083 0.011300
0.1	0.0 5.0 10.0 15.0 20.0	2.000000 2.000000 1.999999 2.000000 2.000002	$\begin{array}{c} -0.333333\\ -0.333334\\ -0.333333\\ -0.333333\\ -0.3333332 \end{array}$	0.000000 0.001653 0.005296 0.008642 0.005222	0.000000 0.000871 0.003500 0.006090 0.003439	0.000000 0.005180 0.008284 0.012757 0.019473	0.000000 0.002787 0.004428 0.006106 0.009960

Table 1. The numerical solutions of single soliton with $a=0.5,\ b=-3,\ \lambda=0.5$ and $\Delta t=0.01.$

where

$$\xi = \lambda (x - \lambda^2 t) + \frac{1}{2 \log(\omega)}, \quad \omega = \frac{-b}{8(4a+1)\lambda^4}.$$

We will solve the above problem in the interval $-25 \le x \le 25$ by taking the following values of a, b and λ to compare our results with the earlier works.

Case (a): a = 0.5, b = -3 and $\lambda = 0.5$.

Case (b): a = -0.5, b = 3 and $\lambda = 0.5$.

Case (c): a = -0.125, b = -3 and $\lambda = 0.5$.

For these three cases the computed values of the invariants I_1 and I_2 with the error norms L_2 and L_{∞} are presented respectively at some selected times for h=0.2, 0.1 and $\Delta t=0.01$ in Tables 1–3. All tables confirm that the error norms L_2 and L_{∞} are still small when the time is increased up to t=20. The values of the invariants I_1 and I_2 remain almost constant during the computer run. For example, the relative change of the invariants I_1 and I_2 are respectively $0.093 \times 10^{-3}\%$ and $0.415 \times 10^{-3}\%$ for Case (a), $0.070 \times 10^{-3}\%$ and $0.103 \times 10^{-3}\%$ for Case (b), $0.057 \times 10^{-3}\%$ and $0.140 \times 10^{-3}\%$ for Case (c) with $\Delta t=0.01$ and h=0.1.

Table 4 displays the values of x and amplitudes of U_N and V_N at different values of t. It is clearly seen from the table that the computed values of the amplitudes are very close to their exact ones. It is also observed from the table that the soliton moves to the right at an almost unchanged amplitude with an increasing of time, as expected.

Figure 1 shows the profiles of single solitons at t=0, 10 and 20 with the error distributions of U_N and V_N . It is also clearly seen from the figure that the soliton moves to the right at an almost unchanged amplitude with an increasing of time as mentioned above and the error distributions are high around the right boundary for V_N about the position x at which U_N attains its highest amplitude.

Table 5 displays a comparison of the values of the invariants and the error norm L_{∞} obtained by the present method with those obtained by the quintic

h				$U_N(x,t)$		$V_N(x,t)$	
	t	I_1	I_2	$L_2 \times 10^3$	$L_{\infty} \times 10^3$	$L_2 \times 10^3$	$L_{\infty} \times 10^3$
0.2	0.0	2.000000	1.000000	0.000000	0.000000	0.000000	0.000000
	5.0	2.000001	1.000000	0.008026	0.005741	0.004186	0.001814
	10.0	1.999999	1.000000	0.010025	0.004786	0.007551	0.003250
	15.0	2.000001	1.000000	0.019918	0.012000	0.011007	0.004569
	20.0	1.999997	0.999999	0.023566	0.014667	0.017011	0.008244
0.1	0.0	2.000000	1.000000	0.000000	0.000000	0.000000	0.000000
	5.0	2.000000	1.000000	0.001570	0.000777	0.003150	0.002053
	10.0	1.999999	1.000000	0.002180	0.001304	0.005177	0.002665
	15.0	1.999999	0.999999	0.002939	0.001294	0.008701	0.004710
	20.0	1.999999	0.999999	0.003737	0.001719	0.015142	0.008143

Table 2. The numerical solutions of single soliton with $a=-0.5,\ b=3,\ \lambda=0.5$ and $\Delta t=0.01.$

Table 3. The numerical solutions of single soliton with $a=-0.125,\,b=-3,\,\lambda=0.5$ and $\Delta t=0.01.$

				U_N	(x,t)	V_N	(x,t)
h	t	I_1	I_2	$L_2 \times 10^3$	$L_{\infty} \times 10^3$	$L_2 \times 10^3$	$L_{\infty} \times 10^3$
0.2	0.0	2.000000	0.500000	0.000000	0.000000	0.000000	0.000000
	5.0	2.000000	0.500000	0.002851	0.001822	0.002566	0.001309
	10.0	2.000000	0.500000	0.004240	0.002488	0.004368	0.002211
	15.0	2.000001	0.500001	0.007778	0.004328	0.007140	0.003498
	20.0	2.000001	0.500001	0.012679	0.006891	0.012727	0.006340
0.1	0.0	2.000000	0.500000	0.000000	0.000000	0.000000	0.000000
	5.0	1.999999	0.500000	0.000991	0.000431	0.002202	0.001269
	10.0	1.999999	0.500000	0.001486	0.000705	0.004038	0.002272
	15.0	1.999999	0.499999	0.001870	0.000864	0.006696	0.003590
	20.0	1.999999	0.499999	0.002646	0.001337	0.011751	0.006171

Table 4. Computed values of position and amplitude for single soliton with a=0.5, b=-3, h=0.1 and $\Delta t=0.01.$

		Ampl	litude	Amplitude	
\overline{t}	Position(x)	U_N	U	V_N	V
0.0	-1.4	0.499772	0.499772	0.353473	0.353473
5.0	-0.2	0.499993	0.499993	0.353551	0.353551
10.0	1.1	0.499771	0.499772	0.353471	0.353473
15.0	2.3	0.499990	0.499993	0.353550	0.353551
20.0	3.6	0.499775	0.499772	0.353474	0.353473

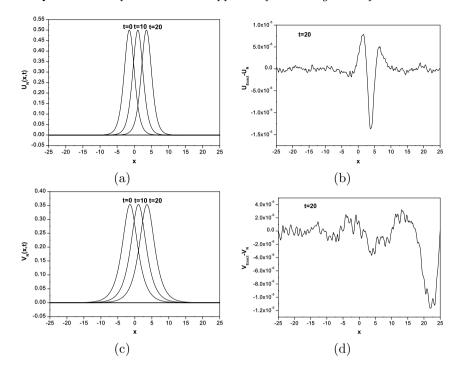


Figure 1. Single soliton profiles at t = 0, 10, 20 and error distributions at t = 20.

B-spline collocation finite element method given in Ref. [16] at different times for the values of a, b and λ given in Cases (a)–(c). It is clearly seen from the table that the invariants are in very good agreement with each other and the present method produces the error norms L_{∞} at each time smaller than those given in Ref. [16].

3.2 Interaction of two solitons

Secondly, the coupled KdV equation (1.1) has been considered with the boundary conditions given by (1.2) and the initial conditions

$$U(x,0) = \sum_{j=1}^{2} U_j(x,0), \quad V(x,0) = \sum_{j=1}^{2} V_j(x,0),$$

where

$$U_j(x,0) = 2\lambda_j^2 \operatorname{sech}^2(\xi_j), \quad V_j(x,0) = \frac{1}{2\sqrt{\omega_j}} \operatorname{sech}(\xi_j),$$

 $\xi_j = \lambda_j(x - \gamma_j) + \frac{1}{2\log(\omega_j)}, \qquad \omega_j = \frac{-b}{8(4a+1)\lambda_j^4} \quad (j=1,2).$

For this problem, all calculations are done in the range $-10 \le x \le 120$ for $\lambda_1 = 1$, $\lambda_2 = 0.6$, $\gamma_1 = 10$, $\gamma_2 = 30$, $\alpha = 0.5$ and $\alpha = 0.5$ Tables 6

		Present Method				[16]		
Case	t	I_1	I_2	$L_{\infty} \times 10^3$	I_1	I_2	$L_{\infty} \times 10^3$	
(a)	0.0	2.000000	-0.333333	0.000000	2.000000	-0.333333	0.000	
	5.0	2.000000	-0.333334	0.000871	2.000000	-0.333333	0.004	
	10.0	1.999999	-0.333333	0.003500	2.000000	-0.333333	0.007	
	15.0	2.000000	-0.333333	0.006090	2.000000	-0.333333	0.014	
	20.0	2.000002	-0.333332	0.003439	2.000001	-0.333333	0.026	
(b)	0.0	2.000000	1.000000	0.000000	2.000000	1.000000	0.000	
	5.0	2.000000	1.000000	0.000777	2.000000	1.000000	0.003	
	10.0	1.999999	1.000000	0.001304	2.000000	1.000000	0.003	
	15.0	1.999999	0.999999	0.001294	1.999998	0.999999	0.005	
	20.0	1.999999	0.999999	0.001719	1.999999	0.999999	0.008	
(c)	0.0	2.000000	0.500000	0.000000	2.000000	0.500000	0.000	
	5.0	1.999999	0.500000	0.000431	2.000000	0.500000	0.003	
	10.0	1.999999	0.500000	0.000705	1.999999	0.500000	0.003	
	15.0	1.999999	0.499999	0.000864	1.999999	0.500000	0.003	
	20.0	1.999999	0.499999	0.001337	1.999999	0.500000	0.004	

Table 5. Comparison of the numerical solutions of the single soliton with results from [16] with $\Delta t = 0.01$ and h = 0.1.

and 7 present a comparison of the calculated conservation constants at different space and time steps. The variations of the invariants I_1 and I_2 remain almost constant during the computer run. For example, the relative change of the invariants I_1 and I_2 are respectively 0.015% and 0.264% with $\Delta t = 0.05$ and h = 0.1; $4.657 \times 10^{-3}\%$ and $3.716 \times 10^{-3}\%$ with $\Delta t = 0.02$ and h = 0.1; $4.278 \times 10^{-3}\%$ and $3.420 \times 10^{-3}\%$ with $\Delta t = 0.01$ and h = 0.2; $2.005 \times 10^{-3}\%$ and $1.773 \times 10^{-3}\%$ with $\Delta t = 0.01$ and h = 0.1.

Table 8 displays a comparison of the invariants obtained by the present method with those obtained by the quintic B-spline collocation finite element method given in Ref. [16]. From Table 8, it is clearly seen that both results are in good agreement with each other.

Table 6.	Invariants for the	interaction of two soli	tons with $h = 0.1$ for \angle	$\Delta t = 0.02, 0.05.$
	Δt :	= 0.05	$\Delta t =$	= 0.02
t	I_1	I_2	I_1	I_2
0.0	6.400000	-3.242667	6.400000	-3.242667
10.0	6.399930	-3.243751	6.399999	-3.242693
20.0	6.400085	-3.244850	6.400025	-3.242688
30.0	6.400259	-3.245970	6.400065	-3.242689
40.0	6.398464	-3.247081	6.399711	-3.242722
50.0	6.397809	-3.248153	6.399575	-3.242711
60.0	6.400838	-3.248617	6.400174	-3.242697
70.0	6.401932	-3.248917	6.400376	-3.242689
80.0	6.399879	-3.249991	6.399969	-3.242711
90.0	6.399074	-3.251013	6.399695	-3.242713

Table 6. Invariants for the interaction of two solitons with h = 0.1 for $\Delta t = 0.02, 0.05$.

	h =	= 0.2	h =	: 0.1
t	I_1	I_2	I_1	I_2
0.0	6.400000	-3.242667	6.400000	-3.242667
10.0	6.399999	-3.242674	6.399998	-3.242675
20.0	6.400071	-3.242679	6.400010	-3.242662
30.0	6.400202	-3.242677	6.400025	-3.242657
40.0	6.398900	-3.242693	6.399881	-3.242678
50.0	6.398441	-3.242725	6.399826	-3.242689
60.0	6.400494	-3.242631	6.400076	-3.242695
70.0	6.401631	-3.242704	6.400174	-3.242689
80.0	6.400228	-3.242689	6.400000	-3.242678
90.0	6.399726	-3.242778	6.399877	-3.242683

Table 7. Invariants for the interaction of two solitons with $\Delta t = 0.01$ for h = 0.1, 0.2.

Table 8. Comparison of numerical solutions of the interaction of two solitons with results from [16] with h = 0.1 and $\Delta t = 0.01$.

	Present	t Method	[16]		
t	I_1	I_2	I_1	I_2	
0.0	6.400000	-3.242667	6.400000	-3.243013	
10.0	6.399998	-3.242675	6.400001	-3.243012	
20.0	6.400010	-3.242662	6.399995	-3.243009	
30.0	6.400025	-3.242657	6.399946	-3.243015	
40.0	6.399881	-3.242678	6.399991	-3.243102	
50.0	6.399826	-3.242689	6.399962	-3.243008	
60.0	6.400076	-3.242695	6.399863	-3.243008	
70.0	6.400174	-3.242689	_	_	
80.0	6.400000	-3.242678	_	_	
90.0	6.399877	-3.242683	-	_	

The experiment was run from t=0 to t=90 to allow the interaction of two solitons to take place. Figure 2 shows the interaction of two solitons for U_N . As it is seen from Figure 2, the amplitudes of the big and small waves at t=0 are 1.996731 at the point x=10.2 and 0.719566 at the point x=53.1, respectively. As time increases, both of the waves move forward the right and then the big wave catches up the smaller one. At t=90, it is observed that the big wave leaves from the small one and they both move forward. At t=90, the amplitude of the big wave is 1.987528 at the point x=103.1 whereas the amplitude of the smaller one is 0.719579 at the point x=80.9.

Figure 3 illustrates the behaviour of the interaction of two solitons for V_N at times from t=0 to t=90. At t=0, the amplitudes of the big and small waves are 1.413057 at the point x=10.2 and 0.508964 at the point x=53.1, respectively. As time increases, both of the waves move forward the right and the big wave catches up the smaller one. It is observed that at t=90 the big wave leaves from the small one and then they both move forward. At t=90, the amplitude of small wave is 0.508966 with having the position x=80.9 while the amplitude of the big one is 1.409834 with having the position x=103.1.

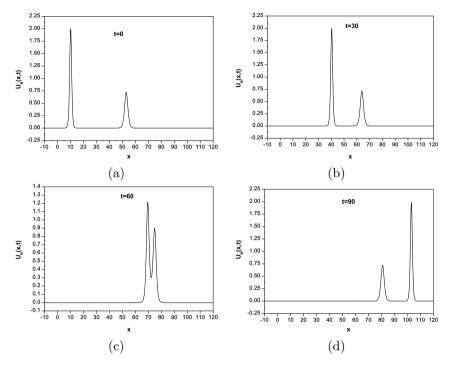


Figure 2. The interaction of two solitons for U at different times.

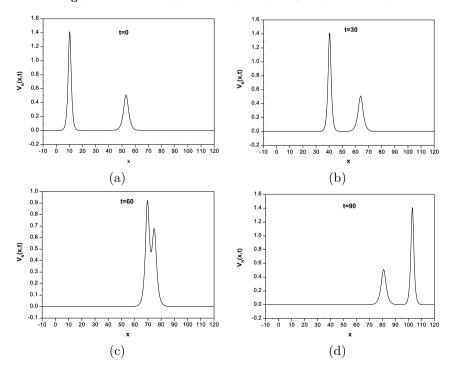


Figure 3. The interaction of two solitons for V at different times.

			Present Method				16]
		h =	= 0.2	h =	= 0.1	h =	= 0.1
Δt	t	I_1	I_2	I_1	I_2	I_1	I_2
0.02	0.0	17.724539	-12.533142	17.724539	-12.533142		
	10.0	17.724552	-12.534584	17.724517	-12.533817		
	20.0	17.724438	-12.538644	17.724436	-12.537647		
	30.0	17.723768	-12.542624	17.724235	-12.541628		
	40.0	17.727828	-12.546647	17.727083	-12.545628		
	50.0	17.731455	-12.550704	17.727015	-12.549471		
0.01	0.0	17.724539	-12.533142	17.724539	-12.533142	17.72454	-12.53314
	10.0	17.724575	-12.533963	17.724539	-12.533214	17.72454	-12.53316
	20.0	17.724568	-12.534382	17.724528	-12.533502	17.72454	-12.53316
	30.0	17.724072	-12.534597	17.724476	-12.533695	17.72449	-12.53320
	40.0	17.727303	-12.534727	17.725440	-12.533943	17.72448	-12.53321
	50.0	17.729995	-12.535070	17.725238	-12.533980	17.72469	-12.53320

Table 9. The numerical solutions of the birth of soliton and a comparison with those given in Ref. [16].

As a result, Figures 2 and 3 show the interaction of two positive amplitude waves having the same position at the point x and at the same time t having different amplitudes.

3.3 Birth of solitons

As a final problem, we consider the coupled KdV equation given by (1.1) with the initial conditions

$$U(x,0) = e^{-0.01x^2}, \quad V(x,0) = e^{-0.01x^2}$$

and the boundary conditions (1.2).

All calculations for this problem are done in the range $-50 \le x \le 150$ for the values a = 0.5 and b = -3. The experiment was run from t = 0 to t = 50. The values of the invariants obtained by the present method at different space and time steps are displayed in Table 9. The table also presents a comparison of the invariants obtained by the present method with those given in Ref. [16]. It is obviously seen from the table that the results are in good agreement with each other.

It is clearly seen from the table that the variations of the invariants I_1 and I_2 are satisfactorily well. For example, the relative change of the invariants I_1 and I_2 are respectively 0.039% and 0.140% with $\Delta t = 0.02$ and h = 0.2; 0.014% and 0.130% with $\Delta t = 0.02$ and h = 0.1; 0.031% and 0.015% with $\Delta t = 0.01$ and h = 0.2; 3.946 × 10⁻³% and 6.687 × 10⁻³% with $\Delta t = 0.01$ and h = 0.1.

The solutions U_N and V_N obtained for a=0.5, b=-3 and t=0, 30 and 50 are illustrated in Figure 4 and 5, respectively. It is seen from the figures that at t=0, there is only a single wave for each of U_N and V_N with the amplitude 1.0 at x=0, and then each single wave for U_N and V_N moves to the right when time increases and then each one creates a large number of waves behind

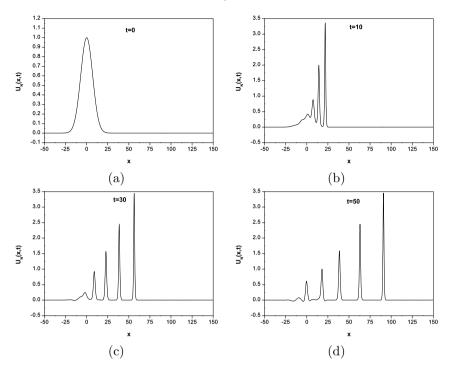


Figure 4. Solution profiles of the birth of soliton for U at various times.

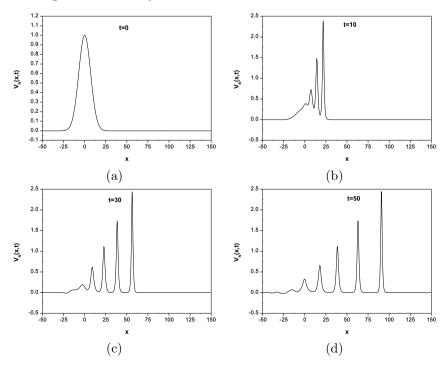


Figure 5. Solution profiles of the birth of soliton for V at various times.

	Position(x)	$\operatorname{Amplitude}(U_N)$	Position(x)	$\operatorname{Amplitude}(V_N)$
First wave	90.9	3.457008	90.9	2.444029
Second wave	63.1	2.447592	63.1	1.731882
Third wave	38.7	1.587947	38.6	1.120752
Fourth wave	18.0	1.004435	17.8	0.660323
Fifth wave	-0.4	0.612468	-0.4	0.329449

Table 10. Computed values of position and amplitude for the birth of soliton with h = 0.1 and $\Delta t = 0.01$ at t = 50.

itself with different amplitudes at t = 50. The positions and amplitudes of the successive waves at time t = 50 are given in Table 10.

4 Conclusions

In this paper, the numerical solutions of the coupled KdV equation with various initial and boundary conditions were obtained using the Galerkin quadratic B-spline finite element method. The efficiency of the method was tested on three numerical experiments of wave propagation: The motion of a single soliton, the interaction of two solitons and the birth of solitons. The accuracy of the method was examined by the error norms L_2 and L_{∞} . The obtained results show that the error norms are reasonably small and the conservation properties are all very good. As a conclusion, the method can also be used efficiently for solving a large number of coupled nonlinear partial differential equations.

References

- [1] S. Abbasbandy. The application of homotopy analysis method to solve a generalized Hirota–Satsuma coupled KdV equation. *Phys. Lett. A*, **361**:478–483, 2007. http://dx.doi.org/10.1016/j.physleta.2006.09.105.
- [2] A.S. Abdel Rady, E.S. Osman and M. Khalfallah. Multi soliton solution for the system of coupled Korteweg-de Vries equations. Appl. Math. Comput., 210:177– 181, 2009. http://dx.doi.org/10.1016/j.amc.2008.12.076.
- [3] K. Al-Khaled, M. Al-Refai and A. Alawneh. Traveling wave solutions using the variational method and the tanh method for nonlinear coupled equations. Appl. Math. Comput., 202:233-242, 2008. http://dx.doi.org/10.1016/j.amc.2008.02.009.
- [4] B. Alvarez-Samaniego and X. Carvajal. On the local well-posedness for some systems of coupled KdV equations. *Nonlinear Anal.*, 69:692–715, 2008. http://dx.doi.org/10.1016/j.na.2007.06.009.
- [5] L.M.B. Assas. Variational iteration method for solving coupled-KdV equations. Chaos Solitons Fractals, 38:1225–1228, 2008. http://dx.doi.org/10.1016/j.chaos.2007.02.012.
- [6] A. Biswas and M.S. Ismail. 1-Soliton solution of the coupled KdV equation and Gear–Grimshaw model. Appl. Math. Comput., 216(12):3662–3670, 2010. http://dx.doi.org/10.1016/j.amc.2010.05.017.

- [7] D. Bo Cao, J. Ren Yan and Y. Zhang. Exact solutions for a new coupled MKdV equations and a coupled KdV equations. *Phys. Lett. A*, 297:68–74, 2002. http://dx.doi.org/10.1016/S0375-9601(02)00376-6.
- [8] R. Čiegis, I. Laukaitytė and M. Radziunas. Numerical algorithms for Schrödinger equations with artificial boundary conditions. Nonlinear Functional Analysis and Optimization, 30(9-10):903-923, 2009. http://dx.doi.org/dx.doi.org/10.1080/01630560903393097.
- [9] E. Fan. Traveling wave solutions for nonlinear equations using symbolic computation. Comput. Math. Appl., 43:671–680, 2002. http://dx.doi.org/10.1016/S0898-1221(01)00312-1.
- [10] E. Fan and H. Zhang. New exact solutions to a system of coupled KdV equations. $Phys.\ Lett.\ A,\ 245:389-392,\ 1998.$ http://dx.doi.org/10.1016/S0375-9601(98)00464-2.
- [11] A.A. Halim, S.P. Kshevetskii and S.B. Leble. On numerical integration of coupled Korteweg-de Vries system. Comput. Math. Appl., 45(4-5):581-591, 2003. http://dx.doi.org/10.1016/S0898-1221(03)00018-X.
- [12] A.A. Halim and S.B. Leble. Analytical and numerical solution of coupled KdV-MKdV system. Chaos Solitons Fractals, 19:99–108, 2004. http://dx.doi.org/10.1016/S0960-0779(03)00085-7.
- [13] R. Hirota and J. Satsuma. Soliton solution of the coupled KdV system. Phys. Lett. A, 85:407-408, 1981. http://dx.doi.org/10.1016/0375-9601(81)90423-0.
- [14] I.E. Inan. Exact solutions for coupled KdV equation and KdV equations. Phys. Lett. A, 371:90-95, 2007. http://dx.doi.org/10.1016/j.physleta.2007.06.009.
- [15] S. Islam, S. Haq and M. Uddin. A mesh free interpolation method for the numerical solution of the coupled nonlinear partial differential equations. *Eng. Anal. Bound. Elem.*, 33:399–409, 2009. http://dx.doi.org/10.1016/j.enganabound.2008.06.005.
- [16] M.S. Ismail. Numerical solution of a coupled Korteweg-de Vries equations by collocation method. *Numer. Methods Partial Differential Equations*, 25(2):275– 291, 2009. http://dx.doi.org/10.1002/num.20343.
- [17] M. Ito. Symmetries and conservation laws of a coupled nonlinear wave equations. Phys. Lett. A, 91:335–338, 1982. http://dx.doi.org/10.1016/0375-9601(82)90426-1.
- [18] A. Karasu (Kalkanli) and T. Kilic. Integrability of a nonautonomous coupled KdV system. IJMPC, 15(5):609–617, 2004.
- [19] D. Kaya and I.E. Inan. Exact and numerical traveling wave solutions for non-linear coupled equations using symbolic computation. *Appl. Math. Comput.*, 151:775–787, 2004. http://dx.doi.org/10.1016/S0096-3003(03)00535-6.
- [20] P. Kumar Roy. On coupled KdV equations. Phys. Lett. A, 249:55–58, 1998. http://dx.doi.org/10.1016/S0375-9601(98)00716-6.
- [21] Z. Ma and J. Zhu. Jacobian elliptic function expansion solutions for the Wicktype stochastic coupled KdV equations. *Chaos Solitons Fractals*, 32:1679–1685, 2007. http://dx.doi.org/10.1016/j.chaos.2005.11.085.
- [22] R. Mokhtari and M. Mohammadi. New exact solutions to a class of coupled nonlinear PDEs. Int. J. Nonlinear Sci. Numer. Simul., 10(6):779–796, 2009. http://dx.doi.org/10.1515/IJNSNS.2009.10.6.779.

- [23] P.M. Prenter. Splines and Variational Methods. Wiles, New York, 1975.
- [24] S. Qian and L. Tian. Nonlocal Lie–Backlund symmetries of the coupled KdV system. *Phys. Lett. A*, 364:235–238, 2007. http://dx.doi.org/10.1016/j.physleta.2006.12.008.
- [25] A. Rashid and A.I.B.M. Ismail. Error estimates of spectral collocation method for the coupled Korteweg–de Vries equations. J. Appl. Funct. Anal., 6(1):17–25, 2011.
- [26] M. Shashkov. Conservative Finite Difference Methods on General Grids. CRC, USA, 1996.
- [27] H.W. Tam, W. Ma, X.-B. Hu and D. Wang. The Hirota–Satsuma coupled KdV equation and coupled Ito system revisited. J. Phys. Soc. Japan, 69:45–52, 2000. http://dx.doi.org/10.1143/JPSJ.69.45.
- [28] B. Tian and Y.-T. Gao. Exact solutions for the Bogoyavlenskii coupled KdV equations. *Phys. Lett. A*, 208:193–196, 1995. http://dx.doi.org/10.1016/0375-9601(95)00737-N.
- [29] Y. Zhou, M. Wang and Y. Wang. Periodic wave solutions to a coupled KdV equations with variable coefficients. *Phys. Lett. A*, 308:31–36, 2003. http://dx.doi.org/10.1016/S0375-9601(02)01775-9.
- [30] S. Zhu. A difference scheme for the coupled KdV equation. Commun. Nonlinear Sci. Numer. Simul., 4(1):60-63, 1999. http://dx.doi.org/10.1016/S1007-5704(99)90059-X.